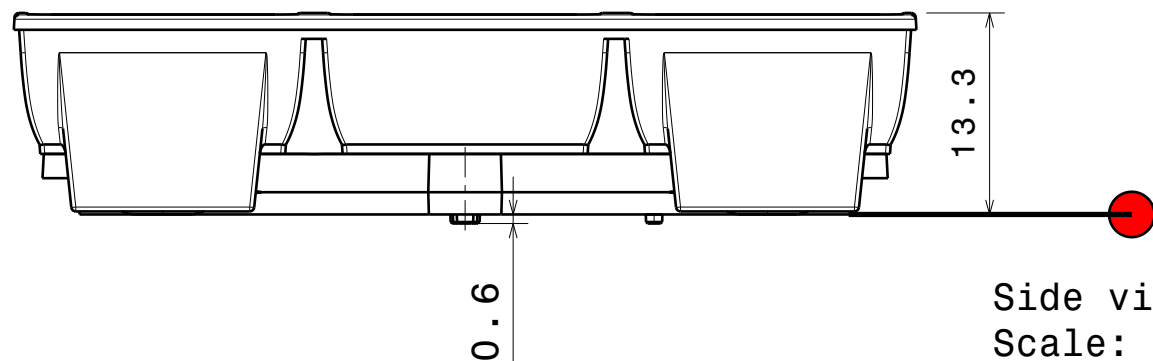
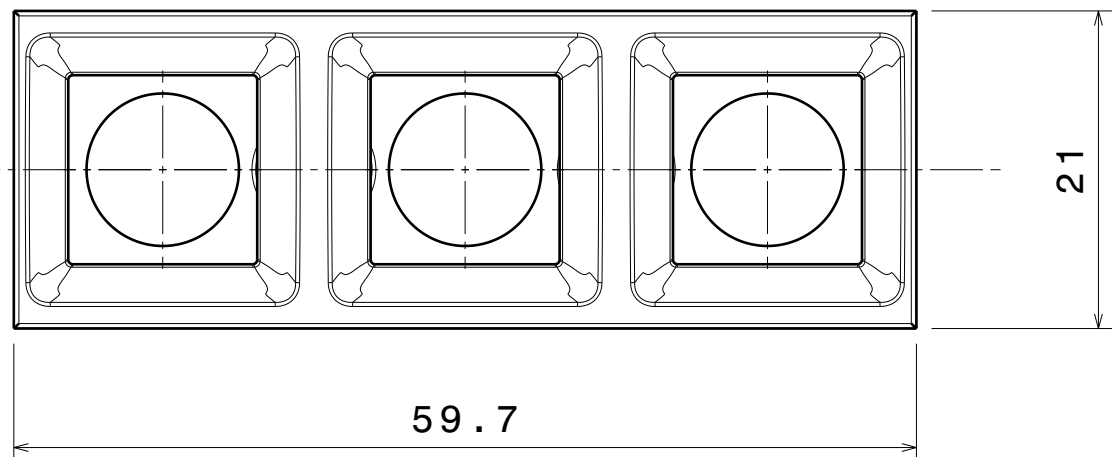


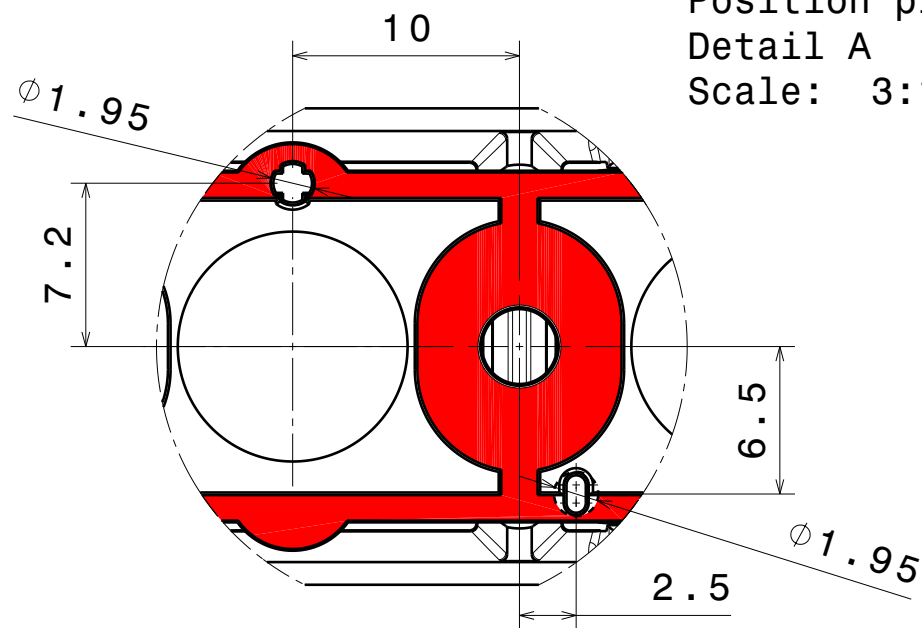
Rear view
Scale: 2:1



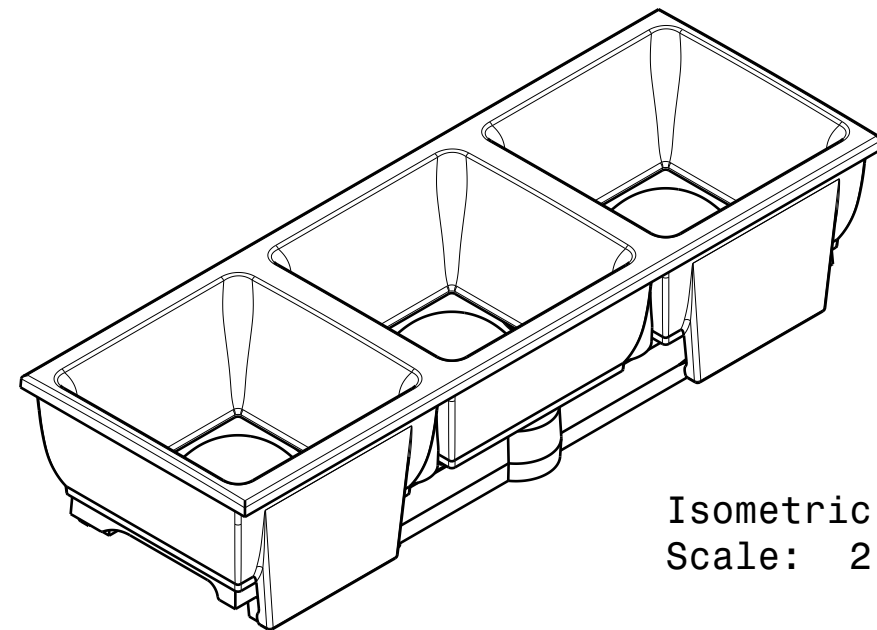
Side view
Scale: 2:1



Front view
Scale: 2:1



Position pin locations
Detail A
Scale: 3:1



Isometric view
Scale: 2:1

CN18665_DAISY-MINI-3X1-W

COMPONENTS

INDEX	PART	TYPE	MATERIAL	COLOR / COATING
1	C18504_DAISY-MINI-3X1-W	Lens	PMMA	clear
2	C18508_DAISY-MINI-3X1-SHD	Shade	PC	black

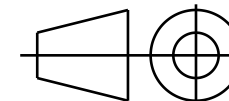
MECHANICAL DRAWING

PRODUCT

DAISY-MINI-3X1

Plastic moulding general tolerances according to DIN 16901-130 and applies if not otherwise shown in the drawing. Silicone moulding general tolerances according to ISO 3302-1 Class M3 and applies if not otherwise shown in the drawing.

FIRST ANGLE PROJECTION:



This drawing is the property of LEDiL Oy. It may not be copied or otherwise distributed without prior written permission from LEDiL Oy.

SCALE 2:1

WEIGHT 10 g

A3 SHEET 1/1

Notes

●	PCB or heatsink level.
●	LED location
	Ensure LED fitting from a product specific 3D model available from www.ledil.com
	For more details about installation please see LEDiL Installation Guide on www.ledil.com